





choosing colours made easy

Collect inspirational images from magazines and websites, build a colour mood board, use the British Paints Colouriser to visualise your colour. Build your colour scheme using the British Paints colour booklets or visit britishpaints.com.au and britishpaints.co.nz





Test your colour choice with *British Paints* colour chips or sample pots. This is the best way to accurately confirm how the colours will look in your space.



Choose your gloss level:

, .	
MATT	Low light reflection for an elegant finish
LOW SHEEN	Suitable for living areas and bedrooms
SEMI GLOSS	Medium gloss level that withstands frequent cleaning
GLOSS	Use to emphasise door and window trims

Record the name/s of your chosen colour on the back of this card alongside your *British Paints* products. Purchase your paint and handy tools from the paint aisle. Get started with helpful hints and tips at britishpaints. com.au and britishpaints.co.nz.



shopping list & colour selection

PRODUCT & GLOSS LEVE	L COLOURS/NOTES
British o matt low sh semi & gloss	
British low sh	een
British Deaints Olow shart & Prante	een
Semi gloss	loss
Semi & Se	loss

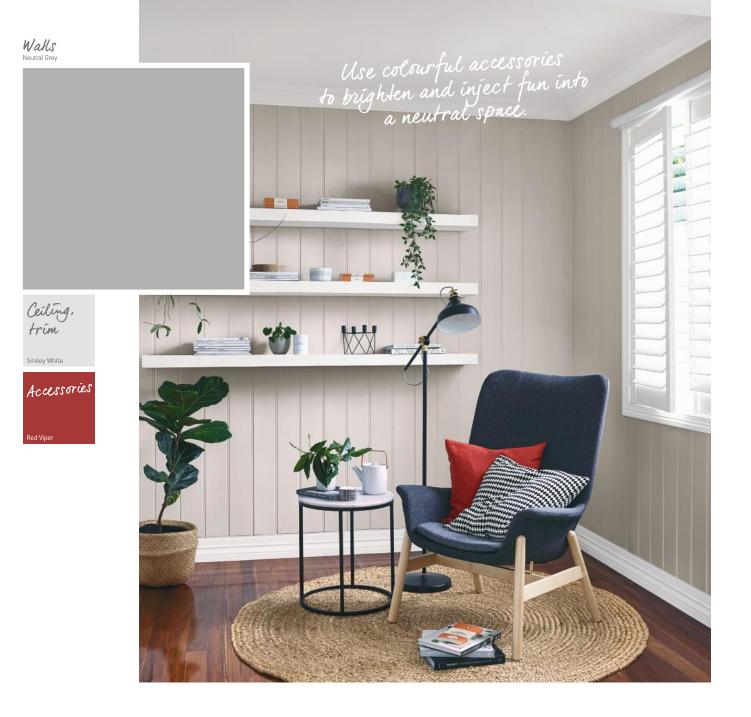
OTHER HANDY TOOLS YOU'LL NEED:

- paint brush
- roller
- oroller frame
- oroller pole
- stirrer
- paint tray
- masking tape
- odrop cloths
- ladder


HOW MUCH PAINT DO YOU NEED?

Use the *British Paints* Paint Calculator at: britishpaints.com.au or britishpaints.co.nz





Foundation Stone W Stone Path W Cane Chair W Stone Cave MID



neutrals


Neutrals are the most versatile of all colours and make a great canvas for any style. You can blend multiple layers of neutral colour to create a soft, welcoming environment.











Stoneboard W Chateau Stone W Steamed Mushroom MID





Imperial Mist **W** Grey Tablelands **ED** Ace of Spades EB Metal Links W

greys


Greys are popular for creating a contemporary, timeless style. They provide a feeling of space and calm.

Walls




Ceiling, trim Infinity White

Breadcrumb Trail



Dark Silhouette **EB** Status Cloud W Animal Kingdom **W** Systematic MID





James Blue **EB** Perfect Coastline ${\bf W}$ Healing Spa W Costa Rica Blue **EB** Jello Mint W Relaxation W Tropical Bird MID Grand Turquoise ED

blues & greens

Shades of green and blue can create a soothing or energising space depending on the intensity of the colour.

fide wall, Accessories trim


Infinity White

Forever Peach










Gentle Kiss **W** Mollusk Shell **ED** Sassy Red **RED** Glazed Ruby **EB**



reds & yellows

Best teamed with neutral colours or layered with other vibrant colours. Cheerful yellows and reds create an energetic, happy environment for everyone to enjoy.



Ceiling, windows

Accessories

Status Cloud

Lemon Souffle W Golden Butter W

High Alert YEL

Hot Pop Yellow YEL








Sheer Gown \mathbf{W}



pinks & purples

Delicate yet playful, pinks and purples add softness, creating a relaxed atmosphere.





inside



- ✓ easy to apply and touch up
- ✓ smooth flow for an even finish
- ✓ low splatter for less mess
- √ 3 year guarantee against mould*



- ✓ easy apply and touch up
- ✓ protected against mould, mildew and bacteria
- √ 7 year guarantee against mould*



- ✓ paint and primer in one
- √ 2 coats over bare/repaired plasterboard
- ✓ one coat over similar colours

preparation



- ✓ sealer, primer, undercoat and stain blocking
- ✓ interior and exterior surfaces
- ✓ water based (oil based also available)

doors & trim



- ✓ smooth finish
- ✓ non yellowing
- ✓ low odour
- ✓ interior and exterior surfaces



- ✓ easy to apply
- ✓ no undercoat required on most surfaces
- ✓ hard wearing and resilient

Get started with your painting project

plar

- 1. Test your British Paints® paint colour with colour chips or sample pots.
- 2. Choose your gloss level.
- 3. Calculate amount of paint you need using the *British Paints* Paint calculator.

prep

- 1. Protect flooring and furniture with drop cloths.
- Clean all surfaces from dust, oils and grease. Mask windows, door, trims and fittings with painter's tape.
- 3. Check the surface preparation requirements on can.

paint

- 1. Mix paint thoroughly with a broad flat stirrer.
- Choose your painting method: Brush where your roller can't reach around windows, doors, trims, fittings and corners. Roll paint in a large zigzag W pattern working in sections.
- 3. Apply 2 coats ensuring the first coat is completely dry. Check instructions on can.

ceiling



- √ 5 year guarantee*
- ✓ low splatter
- √ helps hide imperfections



- √ 5 year guarantee*
- ✓ helps hide imperfections
- ✓ paint and primer in one

British Paints Help and Advice: AUST 13 25 25 www.britishpaints.com.au NZ 0800 800 424 www.britishpaints.co.nz

Front cover image: Walls painted with British Paints French Bow, ceiling & trim in British Paints Star White. For more colour schemes go to britishpaints.com.au or britishpaints.com.z



[®]British Paints, the BP device, and H₂0 Enamel are registered trade marks. [™]CleanGProtect, PaintGPrime, UltraProtect, Colouriser and Prep4in1 are trade marks.

"British Paints CleanG-Protect™ is guaranteed for 3 years, Clean G-Protect™ Fitchen G-Bathroom is guaranteed for 7 years, British Paints Celling and PaintG-Prime Celling is guaranteed for 5 years to resist mould growth. Refer to product label for full conditions. This guarantee does not limit and may not necessarily exceed your rights under the Competition and Consumer Act 2010. To make a claim under the warranty, please contact British Paints Help G-Advice AU 13 25 25; NZ 0800 800 424.



British Paints is exclusive to Bunnings Warehouse

